SIP Phase 2 / Self-driving trucks (extension of systems and services) / Survey and demonstration for improving logistics efficiency based on architecture utilizing vehicle information such as probes

### Summary Report

Nittsu Research Institute and Consulting, Inc. April 30, 2021

### Objectives of the project

To promote the implementation of autonomous driving technology in truck transportation in the future, initial stage research and verification is conducted to utilize information and data that can be output from vehicles to solve various problems in logistics and reflect information useful for improving logistics efficiency to the information infrastructure of autonomous driving.

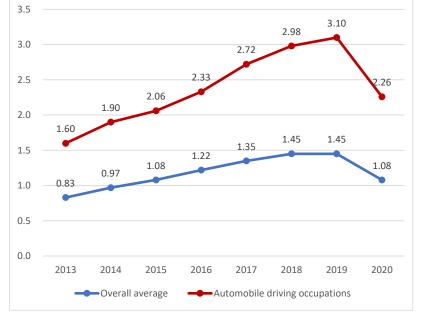
- In the trucking industry, the shortage of truck drivers is becoming more serious due to the long hours on duty and the heavy workload. For this reason, it becomes difficult to maintain the logistics function to deal with the volume of freight transportation, and there is concern that the economy will be adversely affected.
- As a countermeasure, there are high expectations for the implementation of autonomous driving technology in truck transportation operations. But it seems meaningless to implement autonomous driving with the current situation with long working hours, e.g., due to waiting time for cargo (waiting for cargo loading and unloading work) in warehouses and distribution centers. Thus, it is firstly necessary to reduce the time required for operation work.
- Based on this, we examined measures and possibilities to reduce the waiting time for cargo, which is particularly problematic in trucking operations, by utilizing vehicle and probe information. In addition to the waiting time for cargo, we examined the truck operation business process and measures that could lead to time reduction by utilizing vehicles, probes, etc.
- In this project, we will define data items that are useful for shortening the time of truck operation work among vehicle / probe information and verify the possibility of utilizing the data items to shorten the truck operation time. The project was carried out for the purpose of conducting basic research and demonstration experiments to organize the architecture design for utilizing those data.



## Current situation of truck driver shortage and future outlook for supply-demand gap

While the number of truck drivers peaked in 1995 and has been steadily declining, the ratio of job offers to applicants for automobile driving occupations, including truck drivers, has continued to rise. The ratio of job offers to applicants in 2020, which declined due to the COVID-19 crisis, is also significantly higher than the overall average. It is estimated that there will be a shortage of 214,000 truck drivers in 2030.

Changes in the ratio of job offers to applicants for occupations and automobile driving occupations



Forecast of supply and demand for commercial truck drivers

(Unit ; thousand)

	FY2020	FY2025	FY2030
Demand	1,053.3	1,157.7	1,184.3
Supply	1,006.7	1,012.1	970.3
Shortage	∆46.6	△145.6	△214.0

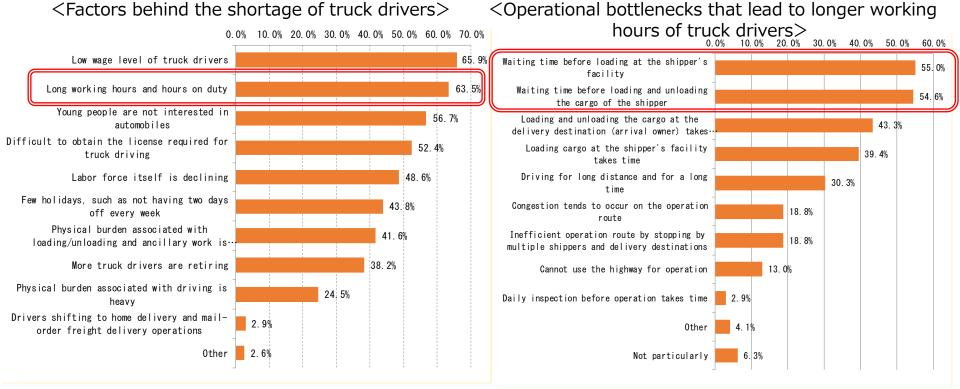
Source ; NRIC

Source; The Ministry of Health, Labour and Welfare, Japan

## Factors behind the shortage of truck drivers and waiting time for cargo

Transport operators recognize "long working hours and hours on duty" as one of the main causes of the shortage of truck drivers. As an operational factor that causes the truck driver to work long hours, "waiting time for loading at the loading site (cargo loading) and unloading site (cargo loading and unloading site (cargo loading) and unloading) and unloading site (cargo loading) and unloading site (cargo loading) and unloading site (cargo loading) and unloading) and unloading site (cargo loading) and unloading) and unloading site (cargo loading) and unloading) and unloading site (cargo loading) and unloading) and unloading site (cargo loading) and unloading) and unloading site (cargo loading) and unloading) and unloading site (cargo loading) and unloading) and unloading site (cargo loading) and unloading) an

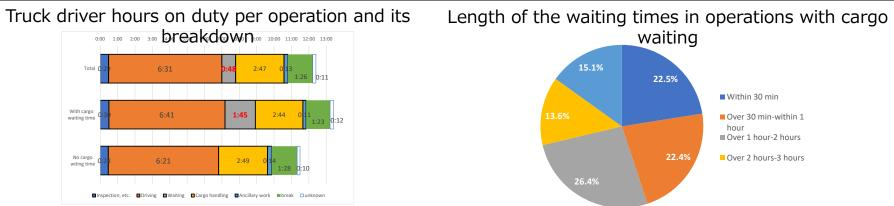
Questionnaire survey on working hours of truck drivers and utilization of information technology for truck transportation



3

### Effect of cargo waiting time on truck drivers' hours on duty

The average cargo waiting time is 48 minutes but 1 hour and 45 minutes with cargo waiting. The average hours on duty with cargo waiting is 1 hour and 53 minutes longer than the average hours on duty without cargo waiting. By type of transported goods, there is a relatively long waiting time for cargo for forest products, metal machinery industry products, light industry products, miscellaneous industry products, etc.



Truck drivers' hours on duty per operation and its breakdown (By transport item, "average for 9 classifications" does not include operation work of unknown transport item)]

		Agriculture and fishery products		-	5	Chemical industry	Light industrial products	Miscellaneou s products	Emissions	Special product
Inspection, etc.	0:30	0:28	0:26	0:34	0:29	0:31	0:30	0:31	0:31	0:31
Driving	6:17	6:39	6:27	6:32	6:10	6:10 6:10	6:10 6:20	6:20	5:45	6:26
Waiting time for cargo	0:46	0:39	1:00	0:19	0:53	0:37	0:54	0:50	0:36	0:37
Cargo handling	2:46	3:02	2:18	2:02	2:35	2:19	2:59	2:43	1:53	3:06
Ancillary work	0:13	0:13	0:10	0:06	0:15	0:13	0:11	0:11	0:25	0:15
Break / unknown	1:31	1:31	1:23	1:17	1:38	1:24	1:32	1:29	1:25	1:33
Hours on duty	12:04	12:32	11:44	10:50	12:00	11:14	12:16	12:04	10:35	12:28
Waiting time ratio during hours on duty	6.4%	5.2%	8.5%	2.9%	7.4%	5.5%	7.3%	6.9%	5.7%	4.9%
Number of operations for survey	17,377	1,434	432	327	3,870	2,017	4,012	1,779	178	3,328



Copyright © 2021 Nittsu Research Institute and Consulting, Inc.

Source ; Created by NRIC using report of MLIT and MHLW (2015)

# Expected information utilization phase for self-driving trucks

It is assumed that the practical application of information utilization for self-driving trucks will be realized through the following steps. There may be information utilization means that have the potential to improve efficiency and shorten time by utilizing information not only in driving operations but also in confirmation operations before driving, and the hurdles for realization are not relatively high.

[Phase 1] Labor saving and efficiency improvement before and after operation by utilizing vehicle information, probe information, etc.	[Phase 2] Automated driving operation in closed spaces such as sales offices and shipper facilities(As it is on public roads)	[Phase 3 ] Automated driving on public roads(with a driver for an emergency and cargo handling work)	[Phase 4 ] Fully automated driving on public roads(Completely unmanned including cargo handling work)		
<ul> <li>Simplify daily inspections using vehicle info.</li> <li>Optimization of operation plan utilizing operation info, traffic jam info, weather info, etc.</li> <li>Improving loading efficiency by utilizing axle load info, loading platform info, etc.</li> <li>* for operations except driving</li> </ul>	<ul> <li>Self-driving from the parking to the arrival berth.</li> <li>Patrol loading at multiple locations on the premises.</li> <li>Horizontal transport from the material storage area to the line in the factory.</li> <li>Driver can get off the truck after parking</li> </ul>	<ul> <li>The system recognizes traffic conditions and operate driving.</li> <li>The driver responds in an emergency such as a system malfunction.</li> <li>The driver carries out incidental work such as cargo handling depending on the transaction conditions with the shipper.</li> </ul>	<ul> <li>The system recognizes traffic conditions, etc. in the entire process and performs all operations related to driving.</li> <li>The system also handles emergencies.</li> <li>The entire process is completely unmanned such as automated opening and closing of loading platform, automated loading and unloading function, etc.</li> </ul>		



When implementing automated driving in the trucking industry, it is necessary to consider automation based on various laws and regulations that regulate transportation operations in order to achieve both labor saving / unmanned promotion and safety assurance / compliance.



### Examination of the possibility of using vehicle / probe data to reduce operating hours 1

[Recording and analysis of operation history data for quantitative recognition and sharing of cargo waiting time occurrence status]

In order to reduce the waiting time for cargo, it is necessary for the transport operators and the shipper company to quantitatively share the awareness of the status of the waiting time, and then analyze the factors and consider countermeasures. As the first step, we examined the possibility of utilizing vehicle / probe data for the preparation of quantitative fact-finding data on the status of cargo waiting time.

- The waiting time for cargo is basically caused by factors on the side of the shipper company. For this reason, in order to eliminate or reduce the cargo waiting time, the transport operators and the shipper company should grasp the actual situation such as the number and time of cargo waiting time at the distribution base of the departure / arrival shipper company and the trend after entering the base. After sharing the information, it is necessary to work on cause analysis and countermeasure examination. For that purpose, it is indispensable to prepare quantitative fact-finding data on the occurrence of waiting time for cargo.
- However, the departure / arrival shipper company basically does not have a time record of the movement of the truck from entering to leaving the distribution base and the occurrence of cargo waiting time. On the other hand, on the transport operator side, since the load on the truck driver is heavy for the analog time recording for each operation process, there are very few cases where the operation history and time are recorded and maintained for each operation process.
- Therefore, the truck driver records the history information of the operation process by utilizing the in-vehicle device such as the operation management system. It is hoped that a system for analyzing the situation will be put in place based on the operation history information collected and accumulated by the truck driver to analyze the waiting time for cargo at each distribution. By sharing the analysis information with the shipper company, the shipper company will be encouraged to understand and recognize the actual situation of the cargo waiting time, and will be able to convincingly discuss and formulate measures to eliminate or reduce the cargo waiting time.



## Examination of the possibility of using vehicle / probe data to reduce operating hours 2

[Automation and labor saving for daily inspections before truck operation and confirmation of loaded weight]

The cause of the waiting time for cargo is not limited to problems within the distribution base, but early departure / departure may be a cause, keeping in mind the time required for inspections and confirmations required before operation. From this point of view and from the viewpoint of shortening the operation time by improving the efficiency of these inspection / confirmation operations, the possibility of utilizing vehicle / probe data was examined.

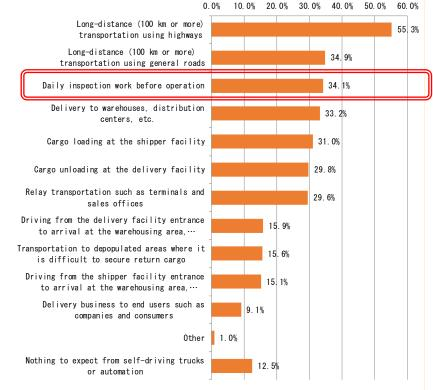
- Truck drivers always arrive early, fearing that daily pre-operation inspections may take time or cause problems, and as a result, trucks depart and arrive earlier than necessary, resulting in cargo waiting time at the loading or delivery destination. In this way, daily inspections before operation may be a distant cause of waiting time for cargo, so it can be said that improving the efficiency of daily inspections effectively contributes to reducing the waiting time for cargo and suppressing the hours on duty of drivers. In addition, as the opinion of the transport operators, there is a difference in the confirmation / judgment skills of truck drivers in daily inspections, and there is a voice that they want to standardize.
- If cargo is overloaded at the shipper's destination, the work time will increase because the loaded cargo will be unloaded again, leading to a delay in operation. Therefore, it is very important to know the load weight each time the cargo is loaded in order to prevent from increasing the hours on duty of drivers.
- For the implementation of self-driving of commercial vehicles such as trucks in the future, it is necessary to pay attention not only to autonomous driving while driving, but also to automation in operation processes before driving, such as daily inspections and confirmation of whether there is a problem with the load weight. By utilizing the information obtained from the vehicle signal information and the axle load, it is considered that the implementation of these automations has a lower hurdle than the self-driving when driving on the road.

# Expectations for automation of daily inspections before truck operation

From a questionnaire survey, it is suitable for long-distance transportation on highways and general roads for "Business that wants to utilize automation technology when it is possible to automate truck driving and operations before and after it without considering restrictions such as investment amount". Next, the answer was "daily inspection work before operation", and it was confirmed that there is a high need for automation of daily inspection work.

[Questionnaire survey on working hours of truck drivers and utilization of information technology for truck transportation]

<Businesses that want to utilize automation technology in truck automatic driving and work before and after it>



Copyright  $\ensuremath{\textcircled{O}}$  2021 Nittsu Research Institute and Consulting, Inc.

Source ; NRIC, November 2020, (n=416)

### Demonstration experiments in this project

The following three types of demonstration experiments and analyzes were conducted. (3) uses data acquired from vehicles, and (1)(2) uses data acquired from in-vehicle devices.

Items	Contents
①Examination for grasping the actual situation of waiting for cargo and sharing information based on operation history data analysis	<ul> <li>We will acquire truck operation data, analyze the time required for each operation item in the operation process to understand the actual situation, and conduct studies to shorten working hours and improve efficiency.</li> <li>In particular, in order to reduce the waiting time for cargo in a closed space, "examination for sharing information on the situation of waiting time for cargo between transport operators, shipper companies, and delivery destinations" and organizing necessary information and data for "implementation of automated operation in a closed space" are implemented.</li> </ul>
②Truck loading weight data acquisition	<ul> <li>There is a risk of overloading (overloading of the axle load) at the time of loading, and there is a great need to know whether or not overloading is occurring after cargo handling and before departure.</li> <li>Based on this, we will conduct a demonstration experiment to grasp whether the total weight (axle load) of the cargo loaded on the loading platform is within the range stipulated by law with measuring equipment, etc., and to grasp the data in a timely manner.</li> </ul>
③Acquisition of vehicle data that contributes to daily inspection item confirmation	<ul> <li>Routine inspections are indispensable for accident prevention, etc., but confirmation depends on the driver's personal experience and skill, and if an objective grasp and time-saving measures can be provided, it will reduce the burden of drivers.</li> <li>In recent years, electronic control of trucks has advanced, and it is possible that data that contributes to the confirmation of daily inspection items can be acquired from the truck, which can lead to confirmation / judgment and reduction of the burden of truck drivers.</li> <li>Based on this, we will take out the information that contributes to the confirmation of daily inspection items that can be obtained from the vehicle at the present time, and conduct a demonstration experiment until the data is confirmed.</li> </ul>

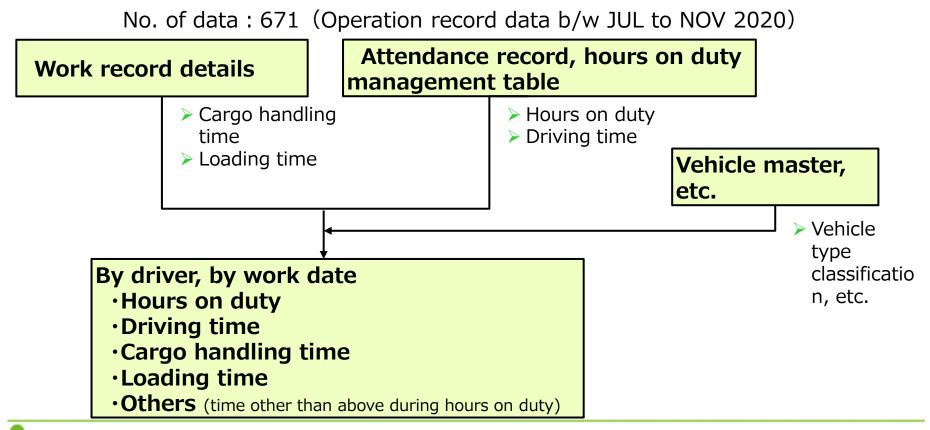


#### Acquisition and utilization of operation history data -Overview and significance

Overview	•By analyzing the work record details and other data recorded by the transport operator that has introduced the operation management system using the digital tachograph, the actual situation such as the ratio of cargo waiting time out of hours on duty is grasped.
	•Based on the analysis results obtained from this, the possibility that the transport operator can convey the actual situation of the waiting time for cargo to the shipper company and utilize it for discussions for considering countermeasures will be examined.
	•By grasping the actual conditions of "hours on duty", "driving time", "cargo handling time", "loading time", and "others" of truck drivers, it is possible to estimate how much the self-driving trucks will contribute to the reduction of hours on duty.
Significance	•In addition, by sharing the situation of the cargo waiting time at the shipper's premise using the data, it is encouraged to identify the specific location and cause, to contributes to the elimination of the waiting time and improvement of long working hours associated with it.
	•As a result, it can be expected to contribute to the optimization of operation plans for the realization of self-driving trucks.

### Acquisition and utilization of operation history data -Analysis method

By linking various data acquired from the operation management system using digital tachographs, the restraint time, driving time, cargo handling time, cargo waiting time and others for each driver / working date are totaled. We grasped the ratio of cargo waiting time, etc. during the restraint time of truck drivers. The outline and flow of the data to be analyzed and the analysis method are as follows.



#### Acquisition and utilization of operation history data -Analysis results

Calculated for the total and average as well as the maximum and minimum for hours on duty and driving / cargo handling / waiting time, for a total of 671 operation data.

#### [Total]

Vehicle	Hours on	Driving	Loading/unl	Waiting for	Other	No. of
type	duty	Driving	oading	cargo	Other	data
Small	325:00:00	96:50:00	23:02:00	117:52:00	87:16:00	30
Medium	909:12:00	312:50:00	216:03:00	112:59:00	267:20:00	84
Large	6835:28:00	3300:53:00	1537:57:00	563:05:00	1433:33:00	557
Total	8069:40:00	3710:33:00	1777:02:00	793:56:00	1788:09:00	671

#### [Average]

Vehicle type	Hours on duty	Driving	iving Loading/unl oading		Other
Small	10:50:00	3:13:40	0:46:04	3:55:44	2:54:32
Medium	10:49:26	3:43:27	2:34:19	1:20:42	3:10:57
Large	12:16:19	5:55:34	2:45:40	1:00:39	2:34:25
Total	12:01:35	5:31:48	2:38:54	1:11:00	2:39:54

#### [maximum and minimum ]

Vehicle	Hours o	on duty	Driv	ving	Loading/u	unloading	Waiting	for cargo	
type	Max	Min	Max	Min	Max	Min	Max	Min	
Small	14:06:00	7:03:00	6:21:00	1:12:00	3:28:00	0:00:00	11:20:00	0:12:00	
Medium	15:37:00	4:50:00	7:32:00	1:06:00	8:14:00	0:00:00	7:12:00	0:01:00	
Large	16:00:00	5:30:00	11:33:00	1:25:00	8:05:00	0:00:00	5:14:00	0:01:00	

### Acquisition and utilization of operation history data -Utilization for discussions between related businesses

In addition to the overall data aggregation analysis results on the previous page, the characteristics and causes of specific cargo waiting locations between the transport operator and the shipper company are targeted for the data of specific vehicles with a large waiting time and the number of times of waiting. We conducted interviews with transport operator, which is the data providers, in order to understand and confirm the possibility of eliminating or reducing the waiting time for cargo.

[Specific examples of interviews based on operation data]

#### [Case (Vehicle data)]

Vehicle type: Load capacity of 10-ton truck

Main shipper: Transportation machinery and equipment manufacturing industry (exclusive)

Main application: Collection / long-distance transportation / delivery (departure / collection in the evening, delivery before dawn the next day)

Total cargo waiting time (JUL-NOV): 64 hours 43 minutes (76 times)

Average cargo waiting time (JUL-NOV): 51 minutes 6 seconds

#### [On-site actual conditions (interview results)]

1. Recognition related to the specific example

 $\Rightarrow$ Aware of the waiting time for cargo, and it is recognized that it is the current situation after discussing with the shipper and making improvements.

- 2. Possible reason (from the perspective of the transport operator)
- $\Rightarrow$  Waiting for midnight discount on the highway

(There is a history of discussions to eliminate the waiting time for cargo at the customer's site and the specification of the pickup / delivery time.)

3. Already worked for the improvement?

 $\Rightarrow$ The need to reduce restraint time is more important than saving on highway tolls. Awareness reform based on data analysis should be promoted.

4. Challenges for improvement

⇒Sharing awareness among stakeholders regarding the merits of shortening hours on duty and the need for further efforts

#### Effectiveness and issues in implementing operation history data acquisition / analysis

Imp eff	~	By utilizing the operation history data, it was possible to specify the vehicles / distribution bases where the waiting time is occurring and the number of hours.			
Implementation effectiveness	۶	From this result, it is possible to estimate how much the self-driving trucks contributes to shortening the hours on duty of truck drivers.			
	4	Since the data provided this time also records the points where the cargo waiting time occurred, it was confirmed that it is possible to roughly identify the specific reason for each cargo waiting time (For 100% identification, a multifaceted survey is required).			
ii o		Although information on cargo waiting time is useful for discussions to reduce cargo waiting time on an individual company basis, if it is used as shared information for industry and society in general, there is a high possibility that a rejection reaction will occur from both the transport operator and the shipper company. For this reason, it is necessary to find a way to utilize the data with individual company's name remained anonymous to outside the parties concerned.			
Challenges for implementatior	>	It is not realistic for small and medium-sized transport operators to perform the calculation of cargo waiting time and the time analysis for each operation process performed in this demonstration in practice, and software development and maintenance or analysis for calculation analysis would be necessary.			
s for ation	It is necessary to establish a mechanism for information linkage in which the transport the departure / arrival shipper company share the occurrence situation of the cargo wa the shipper's premise by utilizing the data.				
	>	By receiving appropriate provision of existing data recorded and managed by each company, it can be expected to contribute to the optimization of operation plans for the realization of self-driving trucks, and it is desirable to establish a system for that purpose.			



#### Acquisition and utilization of load weight information -Overview and significance

Overview•Whether or not the total weight of the cargo loaded on the loading platform is within the maximum load capacity of the vehicle is grasped by the load on the luggage compartment, the axle load, etc., and the loaded weight is grasped in real time at the time of loading.Bar Area and the loaded weight is grasped in real time at the time of loading.•By knowing the exact load capacity of the cargo, it is possible to judge on the spot whether or not it is within the maximum load capacity.Significance•By knowing the exact load capacity of the observatory after loading, reloading will be required, which will lead to increased waiting time and work time, but if the loaded weight can be grasped at the time of loading, it will lead to suppression of waiting. •Overloading itself is a violation of laws and regulations, and accurate understanding of the status of overloading will lead to stronger legal compliance.•If the load capacity can be grasped, it will lead to improvement of loading efficiency (improvement of transportation efficiency) by devising operations such as stacked transportation in empty space and joint delivery.		
<ul> <li>Significance</li> <li>Significance</li> <li>if the overload situation is found on the observatory after loading, reloading will be required, which will lead to increased waiting time and work time, but if the loaded weight can be grasped at the time of loading, it will lead to suppression of waiting.</li> <li>Overloading itself is a violation of laws and regulations, and accurate understanding of the status of overloading will lead to stronger legal compliance.</li> <li>If the load capacity can be grasped, it will lead to improvement of loading efficiency (improvement of transportation efficiency) by devising operations such as stacked transportation in empty space</li> </ul>	Overview	platform is within the maximum load capacity of the vehicle is grasped by the load on the luggage compartment, the axle load, etc., and the loaded weight is grasped in real time at the time of
	Significance	<ul> <li>judge on the spot whether or not it is within the maximum load capacity.</li> <li>If the overload situation is found on the observatory after loading, reloading will be required, which will lead to increased waiting time and work time, but if the loaded weight can be grasped at the time of loading, it will lead to suppression of waiting.</li> <li>Overloading itself is a violation of laws and regulations, and accurate understanding of the status of overloading will lead to stronger legal compliance.</li> <li>If the load capacity can be grasped, it will lead to improvement of loading efficiency (improvement of transportation efficiency) by</li> </ul>

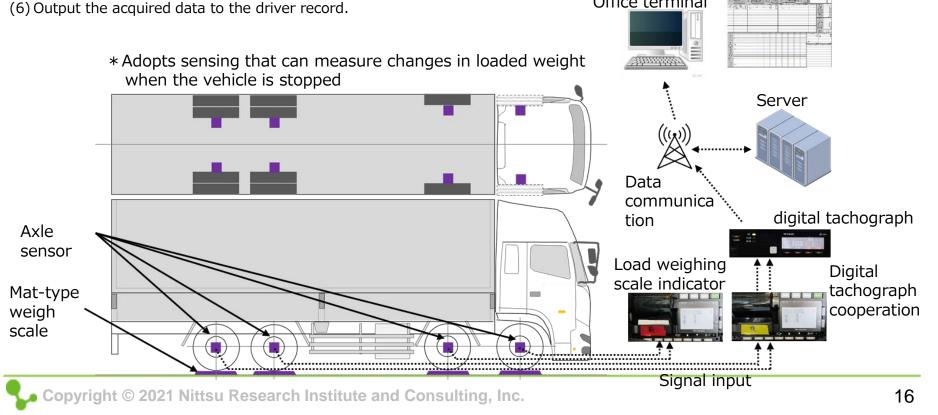


### Acquisition and utilization of load weight information -System configuration of demonstration experiment

The axle load measurement data is acquired from the axle load sensor and the information is transmitted to the terminal via the digital tachograph.

(1) A mat-type weigh scale is installed to check the measurement result of the load weigh scale for loading dummy weights.

- (2) Axle load sensors are installed on each axle (4 axes x 2).
- (3) Two axle load indicators are installed in parallel in the cab (two axle load indicators are used because the input of the indicator is up to 3 axes).
- (4) Send the signal of the rear two-axis display to the digital tachograph (because the digital tachograph has one input system).
- (5) Send the data of the rear two axes to the server of the digital tachograph manufacturer, and acquire the information at the office terminal.
   (6) Output the acquired data to the driver record



#### Acquisition and utilization of load weight information -Procedure of demonstration experiment

- (1) From an empty vehicle, 1 ton of dummy weight is loaded in units of one.
- (2) Since the maximum load capacity of the test vehicle is 13.9 tons (13,900 kg),
- dummy weights can be loaded up to 13 tons.
- (3) The order of loading dummy weights is basically to load one by one from the cab side (Torii side) toward the rear. \* Refer to the circled numbers in the figure below for the loading order.
- (4) Visually record the results of the mat-type weight scale and the load weight scale display for each dummy weight loading.
- (5) When 13 tons of dummy weight is loaded, the total value of the rear two-axis display is acquired and printed on the digital tachograph.
- (6) Unload all dummy weights and return them to the empty state.
- (7) Repeat steps 1 to 6 above 5 times.

\* Conducted as an experimental environment condition that the road surface environment is flat



Demonstration experiment schedule, etc.

- (1) Demonstration experiment schedule
  - January 8, 2021 (Friday) (axle sensor installation) January 11, 2021 (Monday) (calibration work of loaded weight scale)
  - January 13, 2021 (Wednesday) (demonstration experiment)
- (2) Experiment site (specified measuring instrument manufacturer)
  - Yazaki Energy System Sagamihara Factory2-14-3 Miyashimo, Chuo-ku, Sagamihara City, Kanagawa Prefecture





#### Experiment site

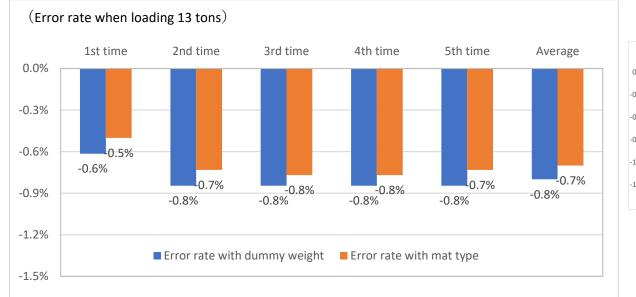
Experimental vehicle

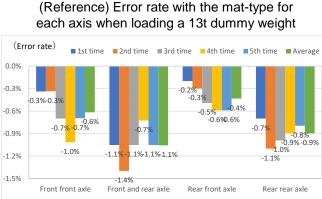
Copyright © 2021 Nittsu Research Institute and Consulting, Inc.

\* A 1t weight of the 3rd grade standard weight is used for dummy weight

#### Acquisition and utilization of load weight information -Summary of demonstration experiment results

- As a result of conducting the loading experiment of the 13t dummy weight 5 times, the error rate between the loaded weight and the weight measured by the axle load sensor was about ▲1% in all 5 times, and the error rate was ▲0.8%. on average of 5 times.
- The error rate comparing the measurement result of the mat-type weight scale and the axle load sensor measured at the same time was about ▲1% in all 5 times, and it was ▲0.7% on average of 5 times.
- Looking at the error rate of each axis when loading a 13t dummy weight (comparison between the loading weight scale and the mat-type), all the axes are within about 1% on average.





#### Acquisition and utilization of load weight information -Summary of demonstration experiment results

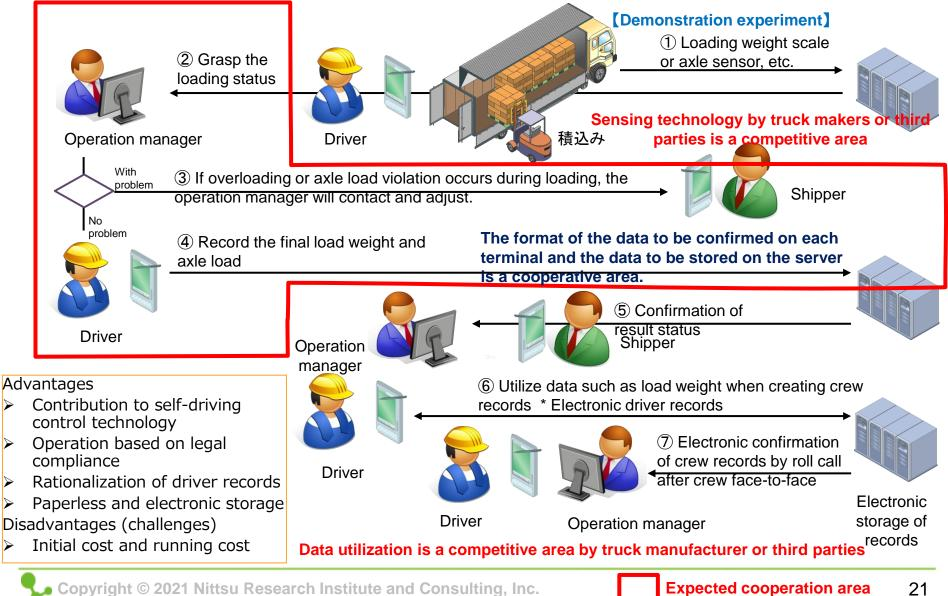
日報番号	21011315561600020952	乗務員 9999	9999 テスト		<u>転日</u>		出庫日時	2021	/01/13 15:56	走行時間	出力日 21/01		経済	総合	燃費	CO2
運行日天候	2021/01/13(水)	車両 0002	0952 SIP実証実 7バックカメラ連載	:験 入I め 走	庫メータ 行距離 / 空車 距離	179,459.29 0.00 0.0	入庫 日時 稼働時間		/01/13 16:07 0:11	7イドリング時間 停止時間		-	-	-	-	-
No 作業 1 出庫 2 代替作業 3 入庫	住所 相模原市中央区宮下二丁目 相模原市中央区宮下二丁目 相模原市中央区宮下二丁目	着日時 13/15:56 13/16:07	発日時 13/15:56 13/16:07	作業時間 00:10	走行時間 00:00 00:00 00:00	アイドリング 時間 00:00 00:10 00:00	所要時間 00:00 00:00 00:00	走行距離 0.00 0.00 0.00	ht is	数量 	積載状況	重量 11	0.050 t	始終就張案替荷理納休 業業業業夜作積到品題他量 前時時間時間時間問問問問問 間 前 人LC		13/15:56 13/16:07 0:11 0:00 0:00 0:00 0:00 0:00 0:00 0
								playe red fr						上庫前代CO 入庫後ALC 連続走行時間 最高速専用遊 速度0V回数 LV 急発進・加速 急減速	-	0 0
01/13(水) 80km/h 60km/h 20km/h 20km/h 停止 71f·1)ンプ 高速・専用 実車 荷静 待機 体息・休業 直転オーパー 回転オーパー 2000rpm 1000rpm	15     16     17     18       80		0K         0K           0K         0K		2 3	4 5 DR(17) 高田 高田 日 日 日 日 日 日 日 日 日 日 日 日 日	6 7 (сторование)				ガソ 軽油 () () ()		0.0	00L ETC 辺L 現金 00L 合計 미C 金	通行料	0 0回 0 0回 0 0回 (算日時

### Effectiveness and challenges of load weight grasping

Effe		Overload operation is an act prohibited by law, and if the cargo is overloaded at the shipper's destination, the loaded cargo will be unloaded again, which will increase the work time and lead to delays in operation. Therefore, it is important not only for the driver but also for the transport operator and <b>the shipper</b> to grasp the load weight.						
Effectivenes		We were able to confirm the accuracy of the loading scale used in this demonstration experiment with an error rate of about 1%. In addition to being able to check the loaded weight on the display installed on the truck, it was also confirmed that the results will be recorded in the driver record in cooperation with the digital tachograph.						
SS		From the above, it was clarified that a load weighing scale that grasps the load weight from the axle of a truck is an effective means of suppressing overload operation.						
0		In the future, it will be necessary not only to manage the results as driver records, but also to be able to check the load weight on a tablet terminal that has a data transmission function to the office so that the load weight can be appropriately grasped even at a place away from the truck.						
Challeng		In consideration of data confirmation by multiple parties, it is important that the data transmitted to the tablet terminal etc. is in a unified format encrypted so that it can be linked with each device.						
enges	It is not necessary to indicate the axle load if it is a driver record (daily driving report) in normal operation, but it is also required to record each axle load in consideration of the correspondence shipper and the administration.							
	>	In addition to the <b>initial cost</b> of mounting the axle load sensor, there is a concern that the <b>running</b> <b>cost</b> of maintenance will increase the burden on transport operators.						



#### Acquisition and utilization of daily inspection item information-Implementation image



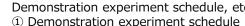
## Acquisition and utilization of daily inspection item information-Overview

Purpose and method	•Instead of the inspection instruction terminal that is supposed to be used at the time of implementation, a vehicle equipped with vehicle-to-vehicle communication technology for platooning experiments is used as a "pseudo terminal", and among the inspection items for daily inspection, the vehicle status in vehicle-to-vehicle communication by acquiring and utilizing vehicle information using information terminals, etc., for information that can be grasped on the monitor, the load and time required for inspection work can be reduced, leading to a reduction in cargo waiting time and overall restraint time.
	•By reducing the time required for daily inspections, which must be carried out before operation, the entire hours on duty is suppressed.
Expected effect	<ul> <li>Assuming a case where a problem is found in the inspection, there is a tendency to come to the office early as a truck driver's mind, so reducing the psychological burden of this part will lead to suppression of early departure.</li> </ul>
	•Early arrival $\rightarrow$ early departure $\rightarrow$ early arrival chain may lead to early arrival at the pickup destination and delivery destination, and the occurrence of waiting time for cargo, which can be suppressed.

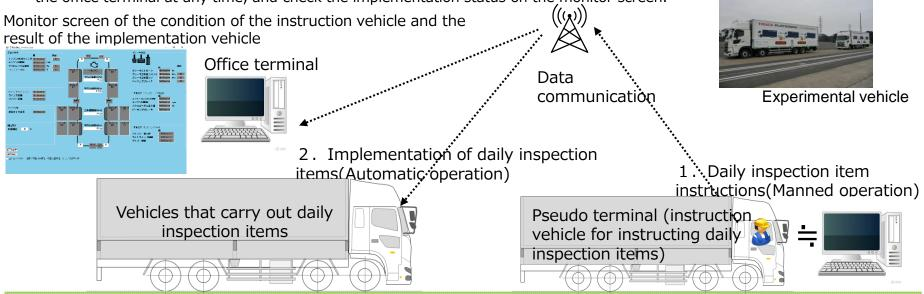
#### Acquisition and utilization of daily inspection item information-System configuration of demonstration experiment

At the time of implementation, the image is that "reservation instructions and inspections for daily inspections are performed by operating the terminal", but this time, experiment was carried out using the inter-vehicle communication technology of truck platooning, so the operation of the instruction vehicle is "reservation for daily inspections using a pseudo terminal.

- (1) Place an instruction vehicle that instructs the implementation of daily inspection items (inspection items).
- (2) Place a vehicle (implementation vehicle) that will carry out the inspection items in response to instructions.
- (3) The instruction vehicle (pseudo terminal) is manned to instruct the vehicle to carry out the inspection items scheduled for the experiment.
- (4) Send the instruction contents to the implementing vehicle by data communication.
- (5) The vehicle will automatically carry out the inspection items instructed.(A personnel is assigned to the driver's seat to check the implementation status and to ensure safety)
- (6) Send the status of the instruction vehicle (pseudo terminal) and the implementation vehicle to the office terminal at any time, and check the implementation status on the monitor screen.



 Demonstration experiment schedul Friday, March 5, 2021
 System operation check
 Monday, March 8, 2021
 System adjustment, preliminary experiment
 Wednesday, March 9, 2021
 Demonstration experiment
 (2) Experiment location (not disclosed)



#### Acquisition and utilization of daily inspection item information -Procedure of demonstration experiment

- (1)Conducted inspection items for which signal acquisition is possible (see the table on the right).(2)The implementation procedure is as follows (the left)
  - winker is shown as an example). A. By manned, the instructing vehicle performs "left winker ON".
  - B. By this action, the implementation vehicle is instructed to the "left winker ON ".
  - C. The personnel on driver's seat visually confirm that the "left winker ON" of the implementation vehicle has been made.
  - D. Receive the operation instruction signal at the office terminal, and check the status of "left winker ON" of the instruction vehicle and the implementation vehicle on the monitor screen of the personal computer.
  - E. By checking the situation visually and on the monitor screen, the success or failure of the substitute confirmation of daily inspection items is judged.
- \* The operation of the instruction vehicle was regarded as "daily inspection reservation / implementation using a pseudo terminal".

	Inspection point	Inspection items	How to carry out the inspection	In	plemented %	
Abnormal part during operation		Abnormality of the relevant part	Abnormality during the previous day or the previous operation	×		
	Break pedal	Step, brake	Gap with the floor board and treading	×		
D	Parking brake lever	Pull step	Lever fixing, air exhaust sound	0		
r i			Smooth engine rotation, abnormal noise when			
,		abnormal noise	starting the engine and idling		0	
	Motor (engine)	* Low speed and	Rotation when idling		0	
		acceleration	Accelerator pedal catching, smooth rotation		0	
	Wind washer	* Injection condition	Direction and height of spray of wind washer fluid	×		
				Intermitte		
	Wiper	* Wiping condition	Low speed and high speed operation, clean wiping	0	Slow	
5					High speed	
•			How the air pressure rises, the display range of the	_	Front	
1	Air manometer	How air pressure rises	air pressure gauge	0	Rear	
	Brake valve	Exhaust noise	Brake valve exhaust sound		(note)	
	Wind washer tank	*Liquid volume	Wind washer fluid volume		×	
	Brake reservoir tank	Liquid volume	Liquid volume in reservoir tank (MAX-MIN, etc.)		_	
Е			Liquid volume in each battery tank (UPPER-LOWER,			
n g	Battery	≪Liquid volume	etc.)			
i	Cooling device such as		Amount of cooling water in the reservoir tank (MAX		Δ	
n e	radiator XAmount of water		to MIN, etc.)			
	Lubrication device	XAmount of engine oil	Within the range indicated by the oil level gauge	-		
	Fan belt	*Tension and damage	Belt deflection, damage		_	
			How the lighting devices such as headlights and brake lights are lit and how the direction indicators are blinking		Car side light	
				0	Low beam	
					High beam	
1		Lighting / blinking, dirt, damage			Indicator left	
	I falation de frei diversites				Indicator righ	
	Lighting device, direction indicator				hazard	
	Indicator				brake	
					Backlight	
					number	
				Δ	(fog)	
			collectors		×	
		Air pressure	Insufficient air pressure	0		
		Installation condition	Disc wheel mounting condition	×		
;	Tire	Cracks, damage	Cracks, damage, foreign matter sticking, biting			
1		Abnormal wear	Abnormal wear			
		* Groove depth	Insufficient groove depth			
	Air tank	Water coagulation in	Air tank coagulation	×		
		the tank				

[\*] Items to be implemented at an appropriate time based on the mileage, operating conditions, etc.

 $[\bigcirc]$  Carried out in the demonstration experiment  $[\triangle]$  Things that can be implemented by signal acquisition, harness branching

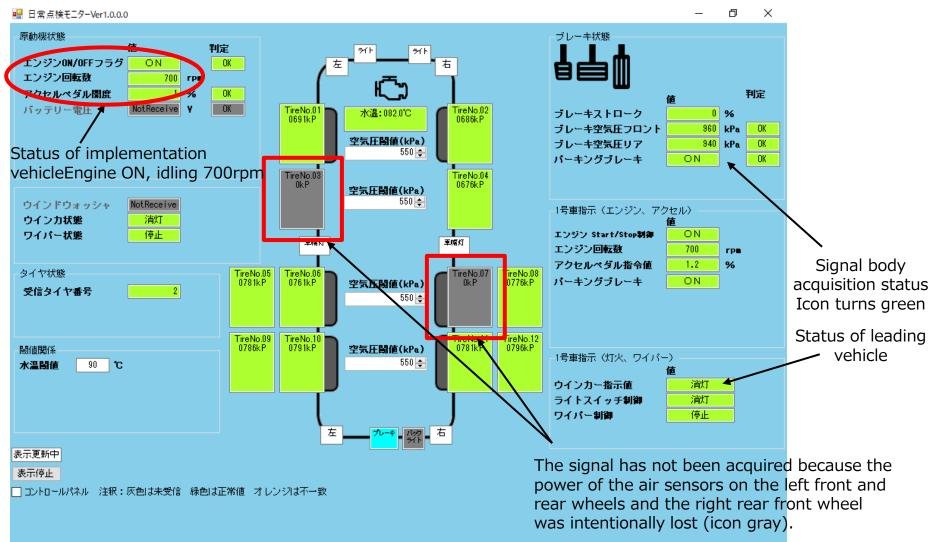
 $\lceil \times \rfloor$  Items that may require visual inspection and are not suitable for automation  $\lceil - \rfloor$  Excluded Inote] Exhaust noise from the brake valve is confirmed by lowering the air pressure by operating the brake

## Daily inspection items whose status was confirmed using vehicle data

- Start / stop the engine
- Air brake pressure value (real-time value)
  - The pressure value of the air tank was targeted, and the pressure value when the brake was stepped on was excluded.
  - Omitted for processing the increase in air pressure
- Parking brake signal (because of the air brake, only the parking brake is turned on / off)
- Number of revolutions when idling (real-time value)
- Waveform when the engine speed is operated 3 times from idling to the lower limit of the green zone (real-time value)
- Low speed / high speed movement of wiper (wiping condition is omitted)
- Lights (headlights low beam, side lights, turn signals, brake lights)
  - The operation of the headlight high beam was excluded because it is unknown at this time whether data acquisition and communication are possible.
- Items related to tire pressure (using TPMS)



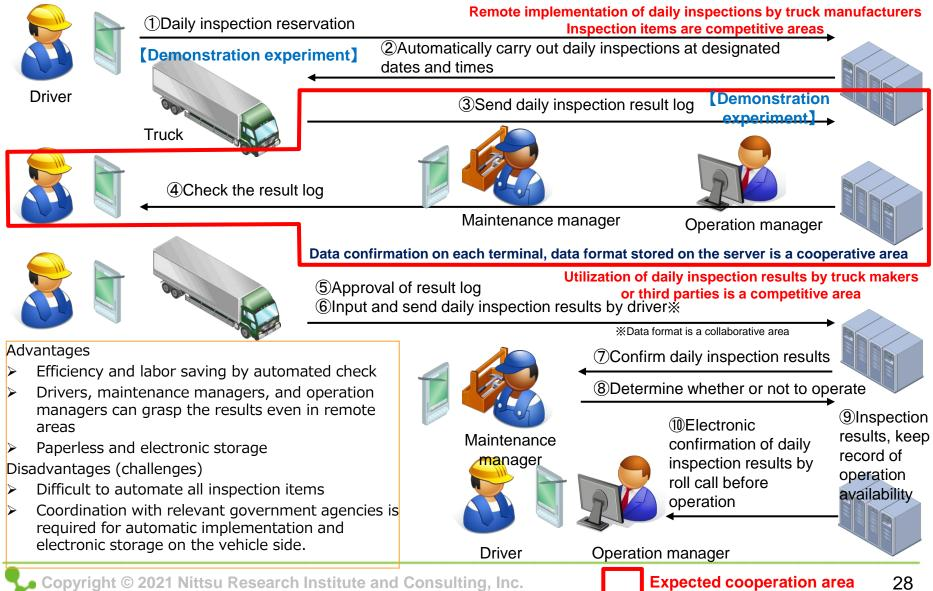
#### Acquisition and utilization of daily inspection item information -Demonstration experiment results



#### Effectiveness and challenges in implementing automatic confirmation of daily inspection items

Effectiveness	A A A	Commercial trucks are obliged to carry out daily inspections before the start of operation, and are currently mainly carried out visually. Vehicle control signals can be used for many of the daily inspection items, and if these can be used, inspection efficiency can be expected. In this demonstration experiment, by utilizing the inter-vehicle communication of platooning vehicles, it is possible to instruct daily inspections from a pseudo remote location and carry out many daily inspection items unattended without the driver's operation. At the same time, we have found a direction in which vehicle-to-vehicle communication technology can grasp inspection results at remote locations and save the results as logs. From the above, it was clarified that using the vehicle control signal of the truck to automatically carry out daily inspections and transmitting and utilizing the results to information terminals etc. will lead to reduction of the driver's work time and burden.
Challenges	A	In the future, it will be necessary to consider how to deal with non-lights cases such as broken lights of brakes and headlights. In addition, it is necessary to consider whether it is possible to obtain signals from the vehicle so that the vehicle signals can be used as a substitute for the inspection contents regarding the amount of liquid such as batteries and cooling water, which are items for daily inspection.
	4	On the other hand, there are items that are difficult to check without visual inspection, such as the depth of the tire groove and dirt on the lighting device, so there remains a challenge in completely unmanning all daily inspections.
ges	$\mathbf{A}$	Since the current system requires the recording of daily inspections and the confirmation and storage of maintenance managers, even if the daily inspection items are automatically confirmed, <b>the results must be recorded and stored in a paper record book</b> . It does not lead to reduction of office work.

# Acquisition and utilization of daily inspection item information-Implementation image



### Summary

It was verified that the following data items are effective in controlling truck operation time through demonstration experiments based on use cases such as "understanding the actual situation of loading waiting time", "real-time grasping of loading weight during loading", and "efficiency of daily inspection items".

	Data item	Acquisition	Confirmation prod	cess of effectiven	ess / possibility o	f data utilization
		device	Office	Operation	Loading/unloading place	Management
history Data	Driving hours Loading waiting time Loading/unloading time	On-board unit data, etc. Individual company system	_	General	General	Vehicle allocation and fuel economy management Creating managing records Restraint time management Traffic accident prevention
	load)	Individual company system	Loading and unloading	_	Loading and unloading	<ul> <li>Vehicle allocation and regular inspection</li> <li>Create operation</li> <li>records</li> <li>Restraint time management</li> <li>Traffic accident prevention</li> </ul>
inspection items		etc.	Daily inspection ↓ •Receive the entire daily inspection results and use them to decide whether or not to operate ↓ •Utilize the decision on whether or not to operate for roll calls	_	_	•Create daily inspection records •Periodic inspection •Traffic accident prevention •Cargo accident prevention

## Architecture for utilization of operation history data to improve distribution efficiency

Purpose (Strategy/ Policy)	<ul> <li>➢ Responding to a shortage of truck drivers → Controlling truck operating hours</li> <li>→ Suppression / reduction of cargo waiting time</li> </ul>			
Regulations	<ul> <li>Standards for improving the working hours of automobile drivers (Notification of improvement standards)</li> <li>Trucking Business Act (Transport Safety Regulations)</li> </ul>			
Organization (Related parties)	ed (Transport operator, shipper company (shipper), shipper company (delivery destination)) > Data output equipment related manufacturers (in-vehicle equipment manufacturers / true			
<ul> <li>Service (Business)</li> <li>&gt; Visualization of the occurrence of cargo waiting time and improvement of a shared environment between directly related parties</li> <li>&gt; Comprehensive operating hours analysis including cargo waiting time</li> <li>&gt; Documentation of cargo waiting time occurrence status as macro data</li> <li>&gt; In the future, control of entry into the base according to the congestion status of the berths of and exiting the distribution base</li> </ul>				

Function	<ul> <li>History recording function for each business process of the truck operation process</li> <li>Working time analysis function for each business process of truck drivers focusing on cargo waiting time</li> <li>Truck operation data linkage sharing function between related businesses</li> <li>Security management / data encryption function</li> <li>real-time dynamic management and traffic control functions for vehicles scheduled to enter the base (In the future)</li> </ul>
Data	<ul> <li>Historical record data of truck operation process</li> <li>Office data such as transport operator and warehousing / delivery destination bases of departure / arrival shipper companies</li> <li>External data (map / location information, road traffic information, other data necessary for interpreting operation data and dynamic management data)</li> </ul>
Asset (Data resource)	<ul> <li>Truck vehicles and in-vehicle equipment equipped with trucks</li> <li>Loading scale</li> <li>Nittsu Research Institute and Consulting Inc.</li> <li>30</li> </ul>

# Architecture for utilizing data on load weight and daily inspection items

Purpose (Strategy/ Policy)	<ul> <li>➢ Responding to a shortage of truck drivers → Controlling truck operating hours         <ul> <li>→ Efficient inspection / confirmation work before operation / Prevention of waiting for cargo due to early departure / departure more than necessary</li> <li>→ Elimination of reloading by checking the weight at the time of loading / Prevention of waiting for cargo due to unnecessary work</li> </ul> </li> <li>&gt; Promotion of truck safety and legal compliance         <ul> <li>→ In the future, it is desirable to centrally aggregate and manage data related to truck safety and legally compliant operation, including data that contributes to daily inspection item confirmation and data such as the confirmation status of proper loading weight.</li> </ul> </li> </ul>	
Regulations	Road Trucking Vehicle Act, Road Traffic Act, Trucking Business Act (Transport Safety Regulations)	
Organization (Related parties)	<ul> <li>Transport operator, shipper company</li> <li>in-vehicle equipment manufacturers / truck manufacturers</li> <li>Ministry of Land, Infrastructure, Transport and Tourism, National Police Agency, other related administrative agencies</li> </ul>	
Service (Business)	<ul> <li>For transport operators ⇒ Reduction of hours on duty by improving efficiency of daily inspection and load weight measurement</li> <li>For transport operators and shipper companies ⇒ Prevention of overloading</li> <li>For truck manufactures ⇒ Check for defects in self-developed vehicles</li> <li>For government agencies ⇒ Preparation of truck vehicle maintenance status, accident information, and other statistical data to promote safe and legal operation of trucks</li> </ul>	
$\widehat{1}$		

Function	Display function that allows drivers to visually judge the confirmation results of daily inspection items based on vehicle signals
	Daily inspection item confirmation result / load weight data transmission function to the operation manager's terminal
	Security management / data encryption function
Data	Vehicle signal data that contributes to daily inspection item confirmation
	Load weight data
	> External data (map information, data related to ensuring vehicle / safe operation)
Asset	Truck vehicles (signal transmission that contributes to daily inspection item confirmation)
(Data resource)	Loading scale



### Future tasks

Continuing exploration of useful vehicle data items, formulating a unified data format, and linking with vehicle / probe data and peripheral-related data, etc. is necessary.

Regarding vehicle data, there is a possibility that there are more data items that are useful for reducing cargo waiting time and confirming daily inspection items, and it is meaningful to continue exploration.

In doing so, we recognize that it is important to consider the "secondary data" that is processed and generated from CAN data acquired as primary data from trucks.

Regarding the "secondary data" generated by processing CAN data, it is necessary to formulate a unified data format so that truck manufacturers can record and provide the data items as data belonging to the "cooperative area".

On the other hand, since there are data items that cannot be covered by vehicle data alone, it is also important to examine the possibility of expanding effectiveness and implementation feasibility by linking vehicle data and in-vehicle device data.

\* As a prerequisite for consideration, it is important to continue to check trends in information utilization by truck manufacturers and the needs of the trucking industry.



